

ISRAEL MANIA

Celebrate Yom Ha'atzmaut with this fun 16-challenge game!


Materials:

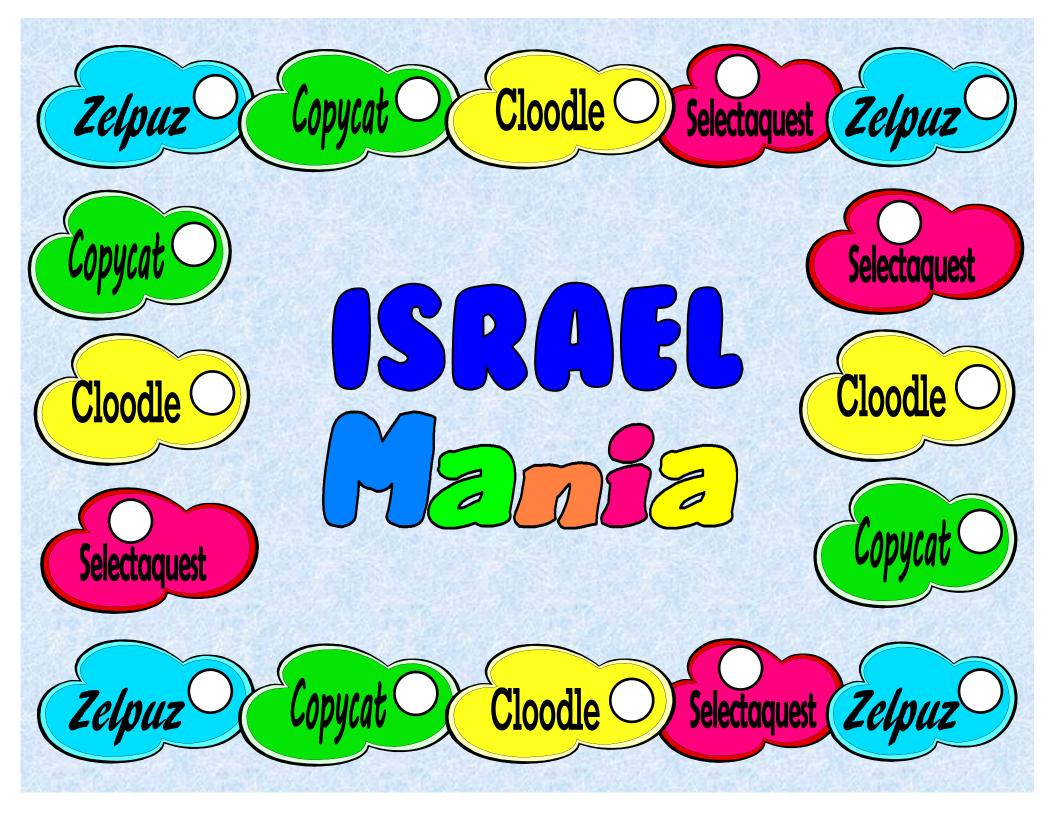
Game board

Mania cards - 4 cards per category. See note on page 4 for printing cards. Marker/crayon

Directions:

- 1. Divide into 2 4 teams.
- 2. Place cards face down in 4 piles (red, blue, gold, green).
- 3. A player from the first team chooses a category.
- 4. S/He reads the challenge selectaquest, zelpuz, copycat, cloodle to his/her team. If the team answers correctly, award a point. If it's answered incorrectly, another team has the chance to answer and, if correct, awarded that point. Once that challenge is played, color in the dot on one of the spaces from that category. That space is now out of play.
- 5. Play continues in this way with a new team picking a category and marking off that space when the question is answered correctly.
- 6. Play continues until all 16 spaces are covered. Teams total their points to determine the winner.





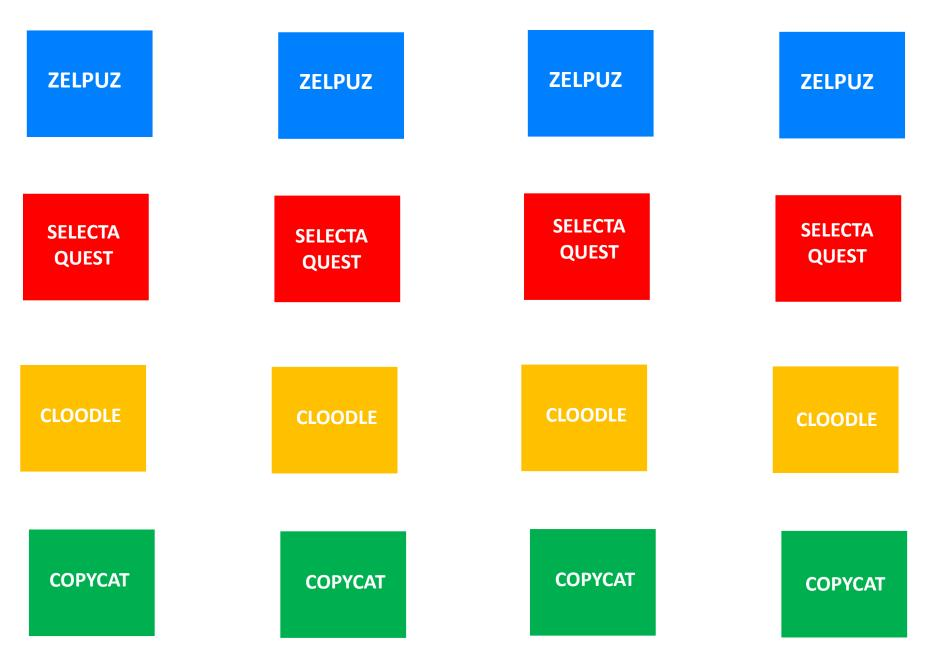


ZELPUZ	ZELPUZ	ZELPUZ	ZELPUZ
RJSAULEEM	MAAADS	HET KHUS	LIRESA
SELECTAQUEST This holiday celebrates Israel's birthday.	SELECTAQUEST What are the 2 official languages in Israel?	SELECTAQUEST Israel's national anthem is called?	SELECTAQUEST What tree, the branches often symbolize peace, is the national tree of Israel?
CLOODLE Draw: the Israeli flag	CLOODLE Draw: falafel in a pita	CLOODLE Draw: having a Yom Ha'atzmaut BBQ	CLOODLE Draw: visiting/praying at the Kotel
COPYCAT Act out: Floating in the Dead Sea	COPYCAT Act out: Watching fireworks	COPYCAT Act out: 3 religions living closely together	COPYCAT Act out: Shopping in The Shuk / market



Print pages 3 and 4 back to back.

Or print this page, cut out the squares and attach them to the cards on page 3.



-4-